
Access Control & Fencing Products


Save Money! Buy Direct!





Nationwide
Warehouses
Most Items
Next Day
Shipping





(800) 733-7422

(763) 425-9000

(763) 425-9006 Fax

www.ispfence.com





International Security Products (ISP) is your one-stop source for all your fencing needs. We can supply you with the materials you require to install our products yourself. We can also offer you complete installation services for any project, large or small.

With more than 20 years of experience, ISP knows fencing. Whether you have a specialized need for a unique product or need the best price possible for a large chain link project, think of ISP first. ISP features same-day quotation on most projects. Our prices are competitive and we provide timely and cost-effective shipping from more than 50 locations across the nation. Fax us a drawing of your project or call us with details. We'll do the rest.

Among our extensive product lines, you will find the best available materials and workmanship in the following categories:

- Galvanized, aluminized and vinyl coated chain link fence and fittings in all sizes and gauges (Government specification material also available.)
- A complete line of vinyl, ornamental aluminum and ornamental steel fence products
- Custom commercial and residential swing gates, walk gates, double-drive gates and cantilever sliding gates
- A wide variety of automatic gate operators for residential and commercial applications
- Full Height and Waist high security turnstiles

As with any dynamic business, International Security Products adds new products and services on a regular basis. If you don't see precisely what you need within this catalog, please call or fax. We'd be happy to assist you in any way we can.

January 2005

(800) 733-7422 **→** (763) 425-9000 **→** FAX: (763) 425-9006

Swing gate operators

Swing Gate Operator — Light Duty



This system operates on 115 Volt AC - no special wiring required.

The system is designed and tested to work with the most rugged weather conditions in mind. Each system includes one radio receiver, two radio transmitters and master/slave capability.

Comfort • Security • Affordability • Status

For single gates up to 17' wide / 500 lbs.

1/2 hp – 115V– 1 Phase Adjustable Limit Switches Radio Control * Available in 230v

SWR-211 without radio control

SWR-RC-211 with radio control (includes: 2 transmitters)

(Double Gates - Please Inquire)

Swing Gate Operator — Heavy Duty

This is the most versatile and rugged swing gate operator available today.

It is available in all voltages and is rated for continuous duty. A 3-button design controls open, close and stop. The system is factory pre-wired for easy installation. Master/slave capability is built in.

1 hp for single gates up to 19' wide / 1000 lbs.

Model SWC-111

1/2 hp for single gates up to 17' wide / 600 lbs.

Model SWC-211


See page 4 for accessories



International Security Products
recommends the use of an electric safety
edge or photoelectric control for pedestrian
protection on all automatic or remotely
controlled gate or door operators

slide gate operators

Commercial Slide Gate Operator



Affordable Enhancement To Your Security System

1/2 hp for single gates up to 30' wide / 800 lbs. • Manual disconnect in case of

Model SLR-211
Add for remote control


Security fencing will not be totally secure unless you block that hole in your fence with a gate operator.

This residential slide gate operator can be easily integrated into your overall security system.

The system includes

- All weather cabinet
- Keylock cable disconnect
- Magnetic disc brake to prevent coasting of gate
- Available in 115 or 230 Volts AC
- Factory prewired single button control
- Manual disconnect in case of power failure
- Master/slave capacity built in

Heavy Duty Slide Gate Operator



See page 4 for accessories

International Security Products
recommends the use of an electric safety
edge or photoelectric control for pedestrian
protection on all automatic or remotely
controlled gate or door operators

This gate operator can handle the **big** jobs.

Protects your security system at its most vulnerable point - the entry and exit opening.

The system includes

- Adjustable friction clutch
- All weather control panel
- Magnetic disc brake to prevent coasting of gate
- Available in all voltages and horsepowers
- Manual disconnect in case of power failure
- Post or pad mounting 3/4 hp for single gates up to 45' wide Model HSLG-4

3/4 hp for single gates up to 60' wide Model GSLG-4

barrier arm gate operators

BGU Operator

The BGU model barrier gate operators are designed to control vehicular traffic and can be actuated by various devices, such as radio controls, digital keypads, vehicle sensing loop detectors and telephone entry systems. Gate cabinet has a powder coated finish and is weather-proof. 1/3hp.

*Includes: 3 button control station

BGU-10-10' L.Arm BGU-12-12' L.Arm BGU-14-14' L.Arm

BGU-16-16' L.Arm (Counter Balanced Arm)




SG-25 Operator

The SG-25 model barrier arm gate operators have a wishbone type counter balanced gate arm system that minimizes motor wear and maximizes operator duration. 14' to 25' long arm length is available. Weather-Proof cabinet. 1/3hp

*Includes: 3 button control station

SG Wishbone Arm Gate Operators 14' to 25' Long Arm



gate operator controls and accessories

Weathertight Controls

Frequently used where control stations are outside the fenced area 2520-137 Keyswitch for post mounting 2500-844 Keyswitch open-close-stop 2500-289 Keyswitch Heavy duty and tamper proof

Radio Controls

Used where operation is required from an automobile or a remote location 2520-054 Digital radio receiver 2500-303 Digital transmitter 2520-094 Long range receiver 2500-589 Long range transmitter

Card Reader Systems

Owner-programmable cards determine when and if access is allowed 2500-155 Programmable system 2500-128 Swipe reader 2120-035 Gooseneck stand 2500-109 Printer (for programmable system)

Photoelectric Controls

Used as a reversing or opening device with beam spanning gate opening 2520-031 Photoelectric unit 25' range 2520-032 Photoelectric unit 100' range 2120-038 Mounting pedestal (for Photoeye) 2120-039 Mounting pedestal (for Reflector)

Time Delay Systems

Used to close the gate after a preset time 2500-868 Digital timer to close 2500-046 Plug-in delay to close (0-1minute) 2500-353 7-day timer (holds preset time)

2520-153 Timer to close package (reversing edge, cord & timer)

Intercom System Complete

2520-053 Includes: Indoor and outdoor stations, 12 volt power supply, Gooseneck stand

Digital Keypad Entry Systems

An authorized person gains entry by keying in a valid five-digit code 2520-014 Digital pad, + gooseneck stand 2500-052 Digital keypad in enclosure 2500-035 Gooseneck stand 2500-129 Complete system

Programmable • 500 code capacity • time zone access

Card Controls

Standard non-programmable system
Gain entry by inserting a card
2520-011 Card reader, gooseneck stand
2520-027 Card reader, surface mount
2500-311 Card, standard (54 min., ea.)

Telephone Entry Systems

Provide person-to-person communications between the entrance and the dwelling 2500-1518 Residential entry system (hands free)

2500-395 Multi-unit telephone entry 2500-441 Multi-unit with directory 2120-035 Gooseneck stand

Vehicle Loop Detector

Used to open gates, hold gates open and reverse gates from closing on vehicles 2510-013 Single detector, pre-wire (in operator)

2510-014 2 detectors, prewired 2500-1447 Detector only, in operator 2510-015 Loop wire kit, including harness

Safety Gate Edge

Used to reverse gate upon contact with person or vehicle
2520-178 Electric gate edge
(w/ transmitter)

2500-307 Radio receiver (single channel) 2500-759 Radio receiver (two channel)

2500-760 Gate edge transmitter only

fortress and vertical pivot gates

Aluminum Square Frame Heavy Industrial Slide or Vertical Lift Gates



- Many Styles Available
- Single Slides 6' to 60' openings
- Double Slides 12' to 120' openings
- Rust Free No Gate Sag
- · Light Weight and Easy to Operate
- Enclosed Track System
 - Fax or call in specifications for same day pricing.

Automatic Vertical Pivot Gates







- Radio Controlled
- Solar Powered or 110 AC
- 12 to 20 Feet Long
- Easy to Install
- Low Maintenance
- · Up to 40 Feet with Double Gates
 - Fax or call in specifications for same day pricing.

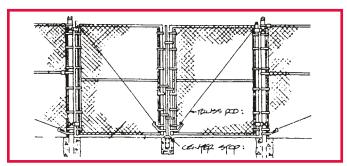
commercial chain link gates

Commercial Double Drive Gates

International Security Products can provide any mesh size, pipe weight or gauge required to meet your specifications. Gates are of standard heavy duty 1-5/8" O.D. welded construction with 9 gauge galvanized 2" mesh.

See page 8 for gate hinges and hardware.

No.	Width/Height	
IG126D1 IG127D1 IG128D1 IG146D1 IG147D1	12'x 6' 12'x 7' 12'x 8' 14'x 6' 14'x 7'	
IG148D1 IG166D1 IG167D1 IG168D1	14'x 8' 16'x 6' 16'x 7' 16'x 8'	
IG186D1 IG187D1 IG188D1	18'x 6' 18'x 7' 18'x 8'	



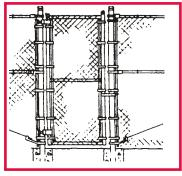
No.	Width/Height	
IG206D1 IG207D1 IG208D1 IG226D1 IG227D1 IG228D1	20'x 6' 20'x 7' 20'x 8' 22'x 6' 22'x 7' 22'x 8'	
IG246D1 IG247D1 IG248D1	24'x 6' 24'x 7' 24'x 8'	

Colored Gates Add 70% 2" Gate Frame- (Please inquire)

Commercial Walk Gates

International Security Products can provide any mesh size, pipe weight or gauge required to meet your specifications. Gates are of standard heavy duty 1-5/8" O.D. welded construction with 9 gauge galvanized 2" mesh.

See page 8 for gate hinges and hardware.



Colored Gates Add 70% 2" Gate Frame -Please inquire

No.	Width/Height
IG3660S1	36"x 60"
IG3672S1	36"x 72"
IG3684S1	36"x 84"
IG3696S1	36"x 96"
IG4260S1	42"x 60"
IG4272S1	42"x 72"
IG4284S1	42"x 84"
IG4296S1	42"x 96"
IG4860S1	48"x 60"
IG4872S1	48"x 72"
IG4884S1	48"x 84"
IG4896S1	48"x 96"

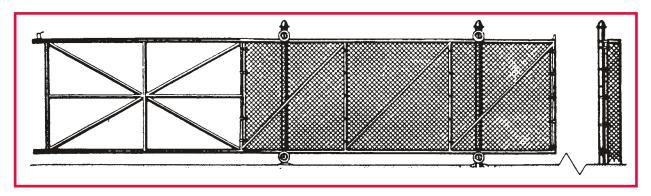
International Security Products custom-makes every gate to your order.

Please measure carefully since gates may not be returned nor the order cancelled.

Gates are made to fit the opening between the posts

slide, barrier & folding gates

Cantilever Slide Gates



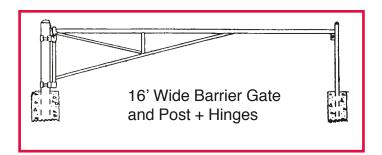
Space saving slide gates roll open on a track. Gates won't swing out and damage vehicles, property or the gate. Constructed of heavy-duty 9 gauge chain link mesh as the filler and 2-1/2" (0.D.) runners with 2" (0.D.) uprights.

Price per Height 5' 6' 7' 8' linear foot with barbed wire

Opening only

Gate size is measured by the opening between the posts

Economical Barrier Gates



Gate only

Gate size is measured by the opening between the posts

Barrier gates keep a private driveway private or can be used to control entrance to a park, car lot or other places where restricted access is a priority.

Single or double barrier gates are available in 42" and 48" heights. Frame is 2" O.D. with 1-3/8" bracing. Welded construction.

Single or double
Specify opening size
2" O.D. frame 1-3/8" bracing
Welded Construction
PS20 Frame

Folding Scissor Gates



Installs quickly for additional security.

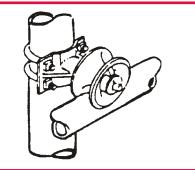
Many styles available.

Fax or call in for price quote.

gate hinges and latches

Cantilever Rollers

Heavy-duty bearings for long life.



Cantilever rollers provide smooth operation for gates. Available for 3" and 4" gate posts.

4 rollers required per slide gate

3" gate post, 2-1/2" runner CR3

4" gate post, 2-1/2" runner CR4

Extra Heavy Duty Rollers

3" Gate Post, 2 1/2" runner CR3D 4" Gate Post, 2 1/2" runner CR4D

Slide Gate Gate Latch

Secure the slide gate with a padlock

CL2 2" Receiver

CL3 3" Latch

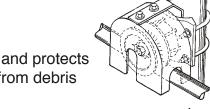
CL4 4" Latch



Cantilever Roller Guards

Adds safety and protects your rollers from debris

RG per pair




Auto Latch & Closer Spring-loaded latch makes it difficult for children to open

gate. Ideal for swimming pools, playgrounds and day care centers.

AL2 2"x1-3/8" AL25 2-1/2"x1-3/8"

Auto Closer Fits 2" or 2-1/2" post



Hydraulic Gate and **Door Closer**

Effortless closing for large or small gates and doors

For chain link and wrought iron gates

Hydraulic system closes gently and smoothly. Self-closing feature ideal for pool gates.



Ends slamming and stops glass breakage plus energy loss. KANT-SLAM

DOOR CHECK COMPANY

Installs quickly and easily KANTSLAM

Pressed Steel Industrial Hinge Heavy Duty industrial hinge. Installs easily

No.	Size	Gate will open approximately
IH25B IH3B IH3B IH4B IH4B IH6B	2-1/2"x1-5/8" 3"x1-5/8" 3"x2" 4"x1-5/8" 4"x2" 6-5/8"x1-5/8"	145º inside and outside.
IH6B	6-5/8"x2"	

180° Industrial Hinge

Lets gate open parallel to the fence. Provides a wide opening for vehicles.

Size	
2-1/2"x 1-5/8"	
3"x1-5/8"	
4"x1-5/8"	
6-5/8"x2"	
	2-1/2"x 1-5/8" 3"x1-5/8" 4"x1-5/8"




Fitting are measured by outside diameter

heavy duty gate latches

Industrial Double Drive Gate Latches

* New Tamper - Resistant Hardware *



More secure than gate chains

Heavy-duty hot-dipped galvanized steel construction secures a force of over 2,000 pounds. It's easy-to-use, so employees are more likely to lock the gate.


Fits double drive gates with an opening of 3-1/2" to 5-1/2" between gate leaves and 1-5/8" or 2" (0.D.) gate frames. Eliminates drop rod and center stop.

Easy to install PL152

Pre-Drilled to Bolt or Weld on to Gate Frame Walk Gate Latch

Heavy-Duty Steel Construction

* New Tamper - Resistant Hardware *



Hot-dipped galvanized steel construction.
Secure to more than 2,000 pounds of force.
Gate latch fits 1-5/8" or 2" (O.D.) gate frames.

Easy to use

Pre-Drilled

PL152W

All fence fittings fit over the outside of the fence pipe. (O.D.)

full height turnstiles

The THT Turnstile series offers maximum security control at an affordable price.

Model THT-100C, 7' high Full Security Manual Turnstile, carbon steel construction, hot-dipped galvanized or primed, 3 rotor sections 120 degrees apart, one or two-way manual operation. (Pictured)

Model THT-100HGC, 7' high Full Security Handicap Turnstile, carbon steel construction, hot dipped galvanized, 47" arms for handicap access, one way or two way, 3 rotor sections 120 degrees apart.

Products include the following options:

Handicap access
Four-arm
Tandem
Clear Lexan
Clear passage
Elite Directional Commander

Coin or Token control 3-arm, swipe card reader Mass transit Portable 3-arm Electronically controlled, motorized gates



Many styles and sizes are available. Call for more information and pricing.


Metal Detector Turnstile



THT-100 ASTMD

- Detector locks turnstile down and bars passage when set off.
- 2 Key operated modes of operation.
- Aluminum finish

Slide Gate Access



Sliding 94" Fixed 5 3/4" 7 7 80" 80"

THG-51SGA

- · For handicap personnel
- Fully compliant with ADA guidelines.
- 36" Clear opening
- Galvanized finish

waist-high turnstiles

Model TUT-50R

- Mechanical
- 5 Digit
 Resettable
 register

 Add:
 For platform &
 railing

Model TUT-50NR

- Mechanical
- Basic
- Non- register





Model TUT-50T

- Electric
- Coin/Token operated
- 5 Digit Resettable register
- Built in lockable coin compartment

Model TUT-60ES

(pictured)

- Electric
- Deluxe
- Stainless
 Steel
 Cabinet





Model TUT-60MC

- Deluxe
- Portable
- Mechanical
- 5 Digit
 Resettable
 register
 Add:
 For platform &
 railing

residential ornamental fence systems

Pools • Real Estate Developments • Estates • Cemeteries • Beautification Projects • Maintenance Free Perimeter Control•

Free Quotation and Design Service



Fast And Easy To Install

> Standard Colors: Black White Bronze

Fully	4		1			EX LET		
Assembled ALUMINUM H	6' Panel	Corner Line - End Post/Cap	Wa 36"	alk Gates ((width) 60"	Double Dr	ive Gates	Gate Post With Cap
36" 42" 48" 60" 72"	i anei	Ι υσινσαμ	30	40	00	10	12	ννιιτ σαρ
Style	ISI	P1	IS	P1A	ı	SP2	IS	SP2A
STEEL	8'	Corner Line - End	Wa	alk Gates (width)	Double Dr	rive Gates	Gate Post
H	Panel	Post/Cap	36"	48"	60"	10'	12'	With Cap
36" 42" 48" 60" 72"								
Style	ISF	P-W	ISI	P-C	ISF	P-G	IS	SP-M
#								

Gate framing matches cross-section of fence horizontal rails.

The fencing systems are shipped in easy-to-assemble components that can be easily transported to any destination.

commercial ornamental fence systems

Pools • Real Estate Developments • Estates • Cemeteries • Beautification Projects
• Maintenance Free Perimeter Control•

Free Quotation and Design Service



Fast And Easy To Install

> Standard Colors: Black White Bronze

Fully Assembled **ALUMINUM**

H 48" 60" 72"

96"

	6'	Corner Line - End	Wa	alk Gates ((width)	Double D	rive Gates	Gate Post
	Panel	Post/Cap	36"	48"	60"	10'	12'	With Cap
Γ								
ı								
ı								
۱								

Style ISP1C ISP1AC ISP2C ISP2AC

STEEL H	8' Panel	Corner Line - End Post/Cap	Walk 42"	Gates (wi	idth) 60"	Double Dr	ive Gates	Gate Post With Cap
48" 60" 72" 84" 96"		·						·
Style		P-WC		P-CC		SP-GC		SP-MC

Gate framing matches cross-section of fence horizontal rails.

The fencing systems are shipped in easy-to-assemble components that can be easily transported to any destination.

polyvinyl fence systems

This fence is so enduring it carries the industry's finest warranty. Modern polyvinyl compounds produce a bright white fence that never needs painting, won't chip, crack or peel and is impervious to weather and ultraviolet rays.

Maintenance Free Perimeter Control

Cost per Ft. includes: (1) section (1) Post and (1) post cap every 6 or 8 feet.

All Prices Are Per Linear Foot

	Heavy Rail Fence	!
	Post	Per Foot
2-Rail	5"x 5"	
3-Rail	5"x 5"	
4-Rail	5"x 5"	


	Picket Fence	9	GATE FND
Height	6' Center	Post	CORNER
36"	15.15 FT.		
48"	17.38 FT.		
60"	19.54 FT.		

Scallo	ped Picket	Style	GATE FND
Height	6' Center	Post	CORNER
36"-42"	16.73 FT.		
48"-54"	19.25 FT.		
60"-66"	21.42 FT.		

Solid Privacy Height 8' Center 72" 16.10 FT. 84" 34.10 FT. 96" 37.30 FT.	Post	GATE END CORNER
---	------	-----------------------

	Slatted Privacy	GATE FND
Height	8' Center Post	CORNER
48"	17.29 FT.	
60"	21.94 FT.	
72"	25.15 FT.	














commercial chain link systems

Color Choices: Green - Brown - Black Posts, Top Rail and Fabric

> Fax Your Layout Sketch

763-425-9006



vinyl

8 Gauge vinyl coated fence fabric, 2" mesh 1-5/8" O.D. PS20 colored top rail 2" O.D. PS20 colored line post 2-1/2" O.D. PS40 colored end, gate and corner post Post set 2' deep

48" fence, complete	per foot
2-1-2" end or gate post	each
2-1/2" corner post	each

60" fence, complete	per foot
2-1-2" end or gate post	each
2-1/2" corner post	each

72" fence, complete	per foot
2-1-2" end or gate post	each
2-1/2" corner post	each

84" fence, complete	per foot
2-1-2" end or gate post	each
2-1/2" corner post	each

96" fence, complete	per foot
2-1-2" end or gate post	each
2-1/2" corner post	each

The above prices are per linear foot of complete fence. This includes 9 line posts per 100 feet, tops, top rail, fence fabric and ties. End/gate and corner posts are complete except for hinges.

galvanized

9 Gauge galvanized fence fabric, 2" mesh 1-5/8" O.D. PS20 galvanized top rail 2" O.D. PS20 galvanized line post 2-1/2" O.D. PS40 end, gate and corner post Post set 2' deep

48" fence, complete	per foot
48" fence, complete 2-1/2" end or gate post	each
2-1/2" corner post	each

60	o" fence, complete	per foot
2-	1/2" end or gate post	each
2-	1/2" corner post	each

72" fence, complete	per foot
2-1/2" end or gate post	each
2-1/2" corner post	each

84" fence, complete	per foot
2-1/2" end or gate post	each
2-1/2" corner post	each

96" fence, complete	per foot
2-1/2" end or gate post	each
2-1/2" corner post	each

The above prices are per foot of complete fence. This includes 9 line posts per 100 feet, tops, top rail, fence fabric and ties. End/gate and corner posts are complete except for hinges.

Volume Pricing & Free quotation available
All prices are I.S.P. Distribution Center plus freight
State and Federal specified materials available

sports fencing and netting

Golf Netting

Golf netting is fabricated from a minimum of #420 nylon fiber, 7/8" square mesh, weather treated in green or black knotted netting with a minimum break strength of 120 lbs per strand. All netting is bound with a 2" vinyl tape consisting of 13 ounce vinyl coated polyester fiber. Grommets at top, sides and bottom are at customer option. Hardware, including "S" hooks or snaps, are available.

Golf netting: 6' x 100' roll 8' x 100' roll

Baseball Netting

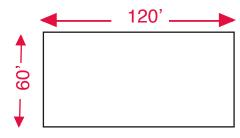
Baseball netting is fabricated from a minimum of #504 nylon fiber, 1-3/4" square mesh, weather treated in green or black knotted netting with a minimum break strength of 210 lbs per strand. All netting is bound with a 2" vinyl tape consisting of 13 ounce vinyl coated polyester fiber. Grommets at top, sides and bottom are at customer option. Hardware, including "S" hooks or snaps, are available.

Baseball netting: 6' x 100' roll 8' x 100' roll

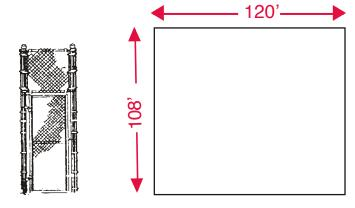
★ Custom Sizes Available ★

Tennis court fence 10' high, complete with 2 gates

9 Gauge Galvanized Wire Fabric, 2" mesh 1-5/8" O.D. Top Rail and Corner Bracing 2-1/2" O.D. Heavy Line Post 3" O.D. Corner Post Complete color systems available



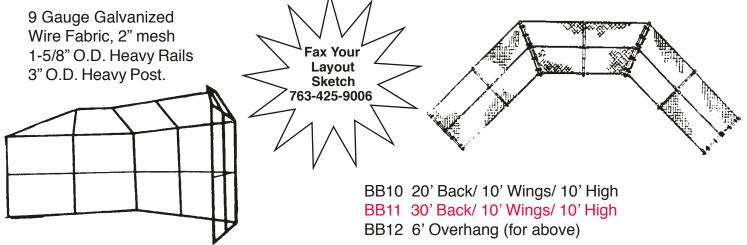
Single Court 60' x 120'



Double Court 108' x 120'

* Tennis Court Accessories Available *


Baseball Backstops • Batting Cages • Outfield Fences



fence guards and tools

Fence Guards

Protects against chain link fence injuries on ball fields, playgrounds, parks, schools and homes.



104' Per Package = 13 pcs. @ 8' Long

Fence Guard is the most up-to-date

protection against serious injuries from chain link fences



Easy to install on to top rail, covering barbs or knuckles of fence fabric.





★ Save Time and Money ★

Trim Saver

- Eliminates hand trimming
- per foot
- 8" wide
- Can be installed under existing fence
- · Easy to install

Fence Tools

Fence Pliers

PL10 10" Pliers (Utica Style)

PLH Hog Ring Pliers

Gate Clipping Tools

FET Fence Stretching Frame

CLT Clipping Tool

Wire Grip

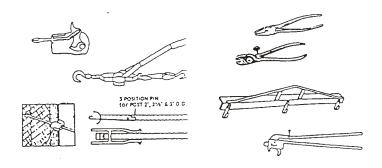
Grip Tension & Barb Wire

Pulls and Stretchers

Pull Maasdam Power Pull

Stret Panel Stretcher

Jack Stretcher



galvanized pipe and posts

Sign posts, fence posts, greenhouses, boat dock posts, fence top rail, heavy fence posts, bumper posts, tennis net posts, industrial applications and fence bottom rail.

Flanged Posts Available For Commercial Inside Jobs.

One Piece to Full Truckloads

PS20 Structural Post

Model	Size (ea.)	Model	Size (e	a.)
PS226	2" O.D.X 6'	PS2256	2-1/2" O.D.X 6'	
PS227	2" O.D.X 7'	PS2257	2-1/2" O.D.X 7'	
PS228	2" O.D.X 8'	PS2258	2-1/2" O.D.X 8'	
PS229	2" O.D.X 9'	PS2259	2-1/2" O.D.X 9'	
PS2210	2" O.D.X 10'	PS22510	2-1/2" O.D.X 10'	

PS40 Structural Post

Model	Size	(ea.)	Model	Size	(ea.)
PS426	2" O.D.X 6'		PS4256	2-1/2" O.D.X 6'	
PS427	2" O.D.X 7'		PS4257	2-1/2" O.D.X 7'	
PS428	2" O.D.X 8'		PS4258	2-1/2" O.D.X 8'	
PS429	2" O.D.X 9'		PS4259	2-1/2" O.D.X 9'	
PS4210	2" O.D.X 10		PS42510	2-1/2" O.D.X 10'	
PS437	3" O.D.X 7'		PS447	4" O.D.X 7'	
PS438	3" O.D.X 8'		PS448	4" O.D.X 8'	
PS439	3" O.D.X 9'		PS449	4" O.D.X 9'	
PS4310	3" O.D.X 10		PS4410	4" O.D.X 10'	
PS4311	3" O.D.X 11'		PS4411	4" O.D.X 11'	

Galvanized Fence Top Rail and Pipe

Model	Size	Weight	(per ft.)	Model	Size	Weight	(per ft.)
T156521S				T256521	2-1/2" 0.D.X 21'	.065	
PS21521S				PS22521	2-1/2" O.D.X 21'	PS20	
PS41521	1-5/8" 0.	D.X 21' PS4)	PS42521	2-1/2" O.D.X 21'	PS40	
T26521	2" O.D.	.X 21' .065	j	PS2321	3" 0.D.X 21'	PS20	
PS2221	2" O.D.	.X 21' PS20)	PS4321	3" O.D.X 21'	PS40	
PS4221	2" O.D.	.X 21' PS40)				
				PS4421	4" 0.D.X 21'	PS40	
				ST621	6-5/8" O.D.X 21'	ST40	

Additional sizes and lengths available

galvanized fence fittings

Tension Bands

Connects tension bars to post

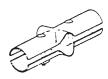


1-3/8" O.D. TBL13 TBL15 1-5/8" O.D. TBL2 2" O.D. TBL25 2-1/2" O.D. TBL3 3" O.D. TBM4 4" O.D.

TBM6 6-5/8" O.D.

Line Rail Clamps

Connects bottom rail to line post



LRC1313 1-3/8" x 1-3/8" LRC1515 1-5/8" x 1-5/8" LRC215 2" x 1-5/8" LRC2515 2-1/2"x 1-5/8" LRC315 3" x 1-5/8"

36"

Tension Bars Light — 5/8"

Connects the mesh to the post

BARL36

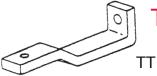


BARL42 42" 48" BARL48 60" BARL60 72" BARL72



Truss Rod

For bracing corners and gates ROD11 11' Rod



Truss Rod Tightener

For tightening the truss rod





Steel Plugs post and rail ends



PP13 1-3/8" PP15 1-5/8" PP2 PP25 2-1/2"

All fence fittings are O.D. dimension Order nuts and bolts separately

Brace Bands

Connects rail ends to a post



BBM4 4"O.D. 6-5/8"O.D. BBM6

Rail Ends

Steel (commercial)

Connects top rail to post



1-5/8" O.D. (2 Hole) **RES152**

RES2 2" O.D.

Tension Bars Heavy —3/4"

Connects the mesh to the post



48" BARM48 BARM60 60" 72" BARM72 BARM84 84" BARM96 96" **BARM120** 120" BARM144 144"

Outside Rail Sleeve

Connects commercial top rail



RS13 1-3/8" RS156 1-5/8" RS27

Fence Tie Wires

Aluminum cut ties

Used to tie fence fabric to top rail and line post



CT116 11 GA. 6-1/4" 9 GA. 6-1/4" CT96 CT98 9 GA. 8-1/4" CT66 6 GA. 6-1/4" **CT68** 6 GA. 8-1/4" 100 Per Package Per 100

galvanized fence fittings & misc.

barbed tape

Post Cap

Steel (commercial)

Fits on top of corner and gate post

DTS2 2" O.D.

DTS25 2-1/2" O.D.

DTS3 3" O.D.

DTS35 3-1/2" O.D.
DTS4 4" O.D.

DTS6 6-5/8" O.D.

Loop Top



Fits on top

LTS15 1-5/8"x 1-5/8" LTS2 2"x 1-5/8" LTS25 2-1/2"x 1-5/8" LTS3 3"x 1-5/8"

Barbed Wire Y-Arm

Fits on line post - holds 6 strands of barbed wire



BWA62 2"x 1-5/8" BWA625 2-1/2"x 1-5/8"

Barbed Wire Arm 45°

Holds top rail on line post and 3 strands of barbed wire. (Vertical arms also available)



BWA4515 1-5/8"x 1-5/8" BWA452 2"x 1-5/8" BWA4525 2-1/2"x 1-5/8" BWA45HC H STD "C"

Barbed Wire Corner Arms



Holds barbed wire on corner post

BWAC25M 2-1/2" BWAC3M 3" BWAC4M 4"

Barbed Wire



BW412 4PT. Galvanized

1,320' Roll

BW412A 4PT. Aluminized

1,320' Roll

Type 1

The name that made barbed tape famous. Helical coils are usually with two points of attachment, one at fence fabric and another at top strand of barbwire to prevent spreading of loops.

Type Dia. Coverage
BT18 18" 50ft
BT24 24" 50ft

Type 2

The largest selling correctional use barrier is constructed from the flanged, reinforced cross section and is clipped together at 5 locations about the circumference. Available in galvanized or stainless steel.

Type Dia. Coverage SM30 30" 25ft SM36 36" 25ft

Type 3

High strength spring quality stainless steel with offset barbs and psychological deterrence makes it one of the neatest looking barriers when installed.

Type Dia. Coverage IB24 24" 50ft IB30 30" 50ft IB40 40" 50ft IB60 60" 50ft



Type 4

High strength spring quality stainless steel with offset barbs and psychological deterrence makes it one of the neatest looking barriers when installed.

> Type Dia. Coverage NB36 36" 25ft NB40 40" 25ft NB60 60" 25ft




Other types of barbed tape available - Please inquire

chain link privacy materials

Standard - Colored Vinyl Fence Inserts

Cape Cod Grey, Desert Beige, Redwood, Hedge Green, Snow White,

Rustic Brown, Sky Blue and Black



Easy To Install

Type	Height	
PDS48	4'	
PDS60	5'	
PDS72	6'	
PDS84	7'	
PDS96	8'	
PDS5	Bottom Channel	

Specify Color

Packaged in plastic bags. 10' per bag, including 2-5' lengths of channel, 8.5 slats per foot (85 slats per bag). Additional channel available in 5' lengths. **SOLD IN FULL BAGS ONLY.**


Winged – Plastic Filler Strips

OFFERS 98% Opacity

New EZ Install Winged Filler Strips

White, Green, Brown, Tan, Redwood, Grey, Black and Light Blue

An exclusive one piece combination of rigid and flexible plastics for durability and the quickest, easiest installation possible- no locking channel needed.



Type	Height	
PDS48W	4'	
PDS60W	5'	
PDS72W	6'	
PDS84W	7'	
PDS96W	8'	

Aluminum Filler Strips


Mint Green, White, Aqua, Cascade Blue, Antique Yellow, Redwood, Chinese Red, Forest Green, Sandlewood, Black, Orange and Brown

Type	Fence Height	Picket Length		
FS4	4'	62"	Per 100	
FS5	5'	77"	Per 100	
FS6	6'	92-3/8"	Per 100	
FS7	7'	102-3/4"	Per 100	
FS8	8'	122-3/4"	Per 100	

SPECIFY COLOR

1-7/8" Strip furnished for all fences. Because of variation in diagonal lengths of different manufactures, we suggest you measure the length of strip needed. The next stock length will be charged for lengths other than our stock lengths.

Greatest Privacy From Diagonal Filler Strips



100 pieces with 1 in 5 pattern covers 20'

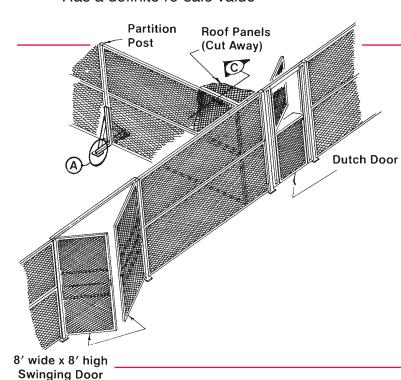
modular interior and exterior structures

Reusable Steel Modular Buildings

Assembled from patented pre-framed panels; pre-engineered for easy relocation.

Bolt together assembly – Fast and easy to install.

- · Many sizes available
- Temporary fabrication shops
- Temporary job site storage for crafts or subcontractors
- Temporary change, break and lunch rooms
- Temporary project management offices
- Temporary maintenance enclosures for control work area environments and more
- Reconfiguration
- Has a definite re-sale value





Reusable Expanded Metal Pre-Framed Modular Panels

See-through interior enclosures for:

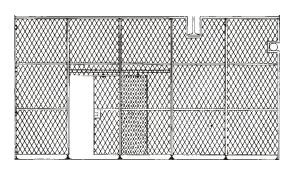
- Tool cribs
- Access control partitions
- Security cages
- Secure see-through partitions
- · Quick and very simple to set up
- Quick disassembly and easy reuse options
- Versatile reconfiguration options
- Many sizes available

Woven Wire Partitions

Woven wire partitions can be used in a wide variety of applications such as, warehouse separation, Storage Lockers, and Secured areas.

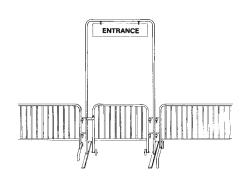
Sturdy and easy to install Pre-built panels.

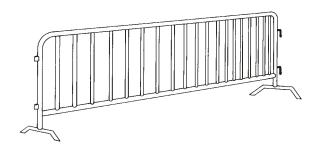
FAX OR CALL IN DIMENSIONS FOR PRICE QUOTE.



barriers and specialty fences

Steel Barriers





Portable galvanized steel barriers are ideal for temporary perimeter fencing, crowd control, police barriers, routing vehicular or foot traffic and many other versatile applications.

8' Long - 43" High - Interlocking panels.

Fax or Call for price quote based on quantity.

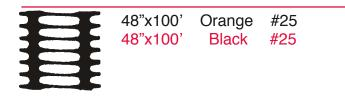
Vinyl Specialty Fences



Size	Color	Weight
48"x50'	Orange	#16
48"x100'	Orange	#32
60"x50'	Orange	#19
72"x50'	Orange	#22

ety	Size	Color	Weight
	48"x50' 48"x100' 72"x50'	Orange	#8 #17 #33





Privacy Shade Screen

Type	Color	Size
DG56	Dark Green	56"x 150'
DG68	Dark Green	68"x 150'
DG80	Dark Green	80"x 150'
DG92	Dark Green	92"x 150'

System Ties and Posts

7"x1000/per case	Black	#4
11"x1000/per case	Black	#5

brick pillar kitsEasy To Assemble Do-It-Yourself Kits





- * All Costs are Per Pillar Kit
- * Minimum Order = 2 Kits
- * Cost Does Not Include Freight
- * Other Heights and Styles Available
- * CALL FOR FREE BROCHURE



Peaked Cap

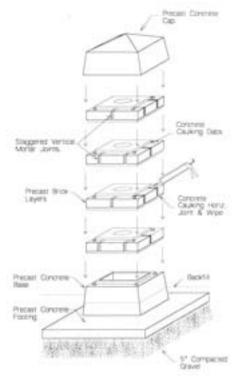
13" Sq. - 17" Sq.

- 4' -
- 5' -
- 6' -
- 8' -
- 9' -
- 10 -



Flat Cap 13" Sq. - 17" Sq.





INDEX

Barb Wire and Barbed Tape	Page 20	Gate Operator Controls / Accessories	Page 4
Barrier Arm Gate Operators	Page 3	Modular Int. and Ext. Structures	Page 22
Barriers and Specialty Fences	Page 23	Netting Products - Baseball / Golf	Page 16
Brick Pillar Kits	Page 24	Ornamental Steel and Alum. Fence	Page 12/13
Chain Link Privacy Materials	Page 21/23	PVC / Polyvinyl Fence Systems	Page 14
Commercial Chain Link Gates	Page 6	Residential Ornamental Fence	Page 12
Commercial Chain Link Systems	Page 15	Slide, Barrier and Folding Gates	Page 7
Commercial Ornamental Fence	Page 13	Slide Gate Operators	Page 2
Fence Guards and Fence Tools	Page 17	Sports Fencing - Backstops /Outfield	Page 16/17
Fortress and Vertical Pivot Gates	Page 5	Swing Gate Operators	Page 1
Galvanized Fence Fittings Misc.	Page 19/20	Turnstiles - Full Height	Page 10
Galvanized Pipe and Posts	Page 18	Turnstiles - Waist High	Page 11
Gate Hinges and Latches	Page 8	Vinyl Coated Chain Link Systems	Page 15
Gate Latches - Heavy Duty Commercial	Page 9	Vinyl Specialty Fences	Page 23

ORDERING INFORMATION

ORDERING

The Fax is FASTEST. 24 hours every day of the week. Fax: (763) 425-9006. Or call Toll Free (800) 733-7422 to place your order.

TERMS AND CONDITIONS

Visa, Master Card and Discover accepted. Only cashier's or certified checks accepted. If an open account is desired, please call for a credit application. Allow ten days for processing. All government, utilities and large national corporation orders will be shipped upon receipt of a valid purchase order. All prices are subject to change.

MINIMUM ORDER

Any order totaling less than \$25.00 is subject to a \$5.00 handling charge.

LATE PAYMENT OR BAD CHECKS

Interest charges at the rate of 1.8% per month will be added to all accounts unpaid past the terms of the agreement. Accounts with past due balances will be shipped C.O.D. A minimum \$25.00 fee will be charged for any returned checks.

SHIPPING

Products are priced from the distribution center nearest to the delivery site. All material is shipped freight collect unless otherwise requested. A special handling charge of \$8.00 plus shipping cost will be added to all United Parcel shipments.

DAMAGES AND SHORTAGES

All shortage claims must be filed within three (3) days of receipt of material. Materials are F.O.B. our distribution center. Title is transferred to the carrier when material is picked up. Claims for shortages or damaged material must be made by the purchaser directly to the carrier.

WARRANTY POLICY

International Security Products warrants that its products are designed to meet quality standards and hereby certifies that its products are free from defects in both material and manufacturing.







Your One – Stop Source For:

- Automatic Gate Operators
- Barrier Arm Gates
- ◆Turnstiles & Lift Gates
- ◆ P.V.C. Rail and Privacy Fence
- Ornamental Aluminum and Steel Fencing
- Athletic and Recreational Fence Systems
- ◆ Chain Link Fencing / Custom Gates



Minneapolis Headquarters

Special Values

- Modular Interior and Exterior Structures
 See Page 22
- Heavy Duty Industrial Gate LatchesSee Page 9
- Commercial & Residential
 Ornamental Fence
 See Page 12 & 13
- Chain Link Fence Guards and Trim Saver
 See Page 17
- Brick Pillar KitsEasy Assembly!See Page 24

1-800-733-7422

www.ispfence.com

International Security Products 8511 Xylon Avenue North Minneapolis, MN 55445-1820

PRSRT STD U.S. POSTAGE PAID Permit No. 225 Osseo MN

